





MAJESTY 100








Dining Area








Main Galley






Characterised by her unrivalled use of onboard space and innovative design, the Majesty 100 offers owners a seamless luxury cruising experience. From a unique sky lounge – Gulf Craft's first – and a powerful but efficient propulsion system, to lavish interiors and copious lounging areas, the superyacht's unreserved magnificence can be seen throughout her generous 31.7 meter length.



Owner's Office Owner's En Suite

Owner's Stateroom








Twin Guest Stateroom





With stunning exterior, interior, and naval architecture and design courtesy of Gulf Craft's very own in-house Design Studio, the complete layout of the Majesty 100 is based on the principles of maximizing space and stretching the outdoor experience through to the interior. The raised wheelhouse is characterized by its 270 degree vertical glass panels, yet another first by Gulf Craft that offers the captain unobstructed views of the surrounding seascapes.



Raised Wheelhouse





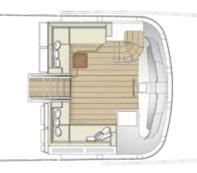
Bow Seating Area Fly-bridge Aft Seating Area



## TECHNICAL SPECIFICATIONS

LENGTH OVERALL	104 ft (31.70 m)
BEAM	23 ft 3.5 in (7.10 m)
DRAFT	5 ft 5 in (1.65 m)
DISPLACEMENT	132 t approx.
FUEL CAPACITY	4,150 US gal (15,710 l)
FRESH WATER CAPACITY	925 US gal (3,500 l)
BLACK WATER CAPACITY	200 US gal (757 l)
GREY WATER CAPACITY	200 US gal (757 l)
GENERATORS	2 X 55 kW, 50 Hz
ENGINES	2 X 1,874 hp





Raised Wheelhouse



DECK PLANS



Upper Deck



Main Deck



